LRG & LPG SERIES PORTABLE ALUMINIUM GANTRY CRANE



Clescrane retains the rights to change on product design and specs. At any time, when purchase and delivery, Subject to our actual products.

Address: Room 902, Building 6, No. 26 Dongqing Street, Zhengzhou, Henan, P.R.China. Tel: 0086-371-5532 8269 Ext.1002 Email: inquiry@clescrane.com Website: www.clescrane.com







If someone asks me what your core business is, I will say that automatic paper roll warehousing and biomass straw bale warehousing are our core competitiveness. We focus on familiar areas of expertise to help clients increase their productivity, enhance their businesses, and increase the value of their products. We have professional service partners in target markets around the world, which enables us to provide turnkey services and long term maintenance services for local customers. Both quality and values are important when choosing business partners.

We care about the health and development of every employee. We provide professional training, longer holidays and more company for family members. Employees are our greatest wealth, we believe that a company can develop in the long run, then he must love his employees, good corporate culture, shape our core values. " I won't sell the future for short term profit", CLESCRANE is here for you.



ABOUT US

Sincere communication and service



EXAMPLE 1 Control C

Convenient and quick to install portable crane has brought a new solution for the lifting and handling of goods

Portable quick-mounted hand push gantry crane
Its design according to standard: EN795B
Convenient, quick installation
Modular design
Capable to lift heavy objects to 1000kg weight
Capable to lift personnel to 500kg weight



clean Various clean room environment





03/04

Advantages





Portability

- Only need 1-2 people to transport and carry
- Self-weigh only 33kg



Load trolley

- Simple and quick installation
- The wheels are made of high strength nylon



Quick release latch

- Only need to change the quick latch, no need other tools
- It just need 1 minute to plug in and out with 6 pins



Compactness

- ► Foldable aluminum alloy structure
- After folding it becomes compact and easy to carry



Packing and shipping

 Use non-fumigation wooden box for export packaging



Optional accessories

- Manual winch
- Chain hoists, belt



07/08

Main Features

Capacity to lift goods and personnel:

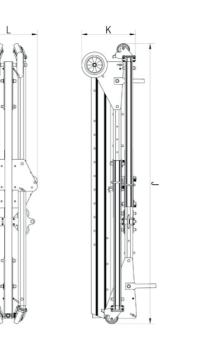
Capable to lift heavy objects to 1000kg weight Capable to lift personnel beings to 500kg weight It can lift 3 personnel at the same time if adopt optional accessories. Design follows standard: EN795 Class B , OSHA, ANSI, CSA

Adopt universal castors with brake, for easy positioning

Adjustable span for cross beam, customized length

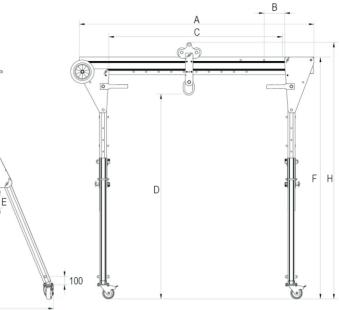
- * When cargo is loaded at the same time reduced the risk of crashes
- ** Suitable for domestic and European standards
- *** Step on the foot brake when lifting goods, and fix the trolley



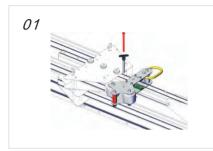


Technical data

Madal	Dimension parameters(mm)										Load Capacity,	Lifting personnel		Dead weight	
Model	А	в	С	D	E	F	G	н	J	L	к	(Kg)	Quantity	Weight (Kg)	(kg)
LRGS20	2000	2x200	1100-1500		5x100	1941-2441	1158	2066-2566	2080	-		500	3	250	33
LRGS23	2300	3x200	1200-1800	1737-2237					2380			400	2	200	35
LRGS40	4000	4x200	2700-3500						4080			250	1	125	40
LRGM20	2000	2x200	1100-1500		6x100	1945-2545	1215	2070-2670	2080			400	2	200	35
LRGM23	2300	3x200	1200-1800	1732-2332					2380	440	420	400	2	200	36
LRGM40	4000	4x200	2700-3500						4080			250	1	125	41
LRGT20	2000	2x200	1100-1500	2205-3105	9x100	2419-3319	1586	2544-3444	2645			250	1	125	39
LRGT23	2300	3x200	1200-1800						2380			250	1	125	40
LRGT40	4000	4x200	2700-3500						4080			250	1	125	45
LRG1S20	2000	2x200	1102-1502	1554-2054	5x100	1827-2327	1242	1909-2409	2077	536 46		1000	3	500	45
LRG1S30	3000	3x200	1902-2502						3077		464	1000	3	500	53
LRG1S40	4000	3x200	1902-3502						4077			500	3	500	58
LRG1M20	2000	2x200	1102-1502	1864-2564	7x100	2066-2766	1440	2148-2848	2200			1000	3	500	49
LRG1M30	3000	3x200	1902-2502						3077			1000	3	500	54
LRG1M40	4000	3x200	1902-3502						4077			500	3	500	59
LRG1T20	2000	2x200	598-1050	2104-3004	9x100	2306-3206	1639	2388-3288	2830			1000	3	500	53
LRG1T30	3000	3x200	1417-2017						3077			1000	3	500	58
LRG1T40	4000	3x200	2385-2985						4077			500	3	500	62



Assembly Diagram



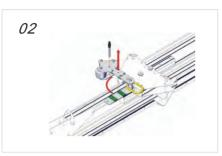
Remove pin from trolley. For sheaved trolley 2 pins need to be removed.




Rotate first leg assembly to a vertical position.




Open leg and insert aircraft/balllock pin into second hole securing the leg in its open position. Repeat for second leg.



Rotate underside plate to open the trolley and lift off stow pin.



While in this vertical position remove ball lock pin from its stow hole.



Continue rotation of leg assembly until it comes to rest on ground.



Repeat steps 3-6 for second leg assembly.



Replace pin into hole ensuring the pin is fully engaged through hole. A gentle rocking motion can be used to induce alignment.



Remove pin. Open trolley and present to beam with plate rotated through 90°. Be careful not to allow plate to swing open uncontrolled.



Scissor leg assembly until aircraft/ball-lock pin is adjacent to beam. Remove pin and continue scissor until stops engage beam and holes are aligned. Be careful not to trap hands between beam and cheek plates!



Repeat steps 8 and 9 for opposite leg assembly.

N.B. IF FITTED, ENSURE CASTOR BRAKES APPLIED BEFORE LIFTING A LOAD.



Close trolley plate encapsulating the beam and insert aircraft/ball-lock pin. Observe pin is properly engaged through holes.

series Portable **Aluminium Gantry Crane**

Unique Portable Aluminium Gantry Crane can be safely raised to 5000kg. It requires only four bolts for manual assembly.

- Innovative, light dead weight, portable, safe and powerful load capacity
- Portable crane system is the first choice for customers seeking safety
- Meet multiple sites to enhance solutions and healthy investment returns
- > Its unique features and safety have been proved to meet the needs of customers in various industries



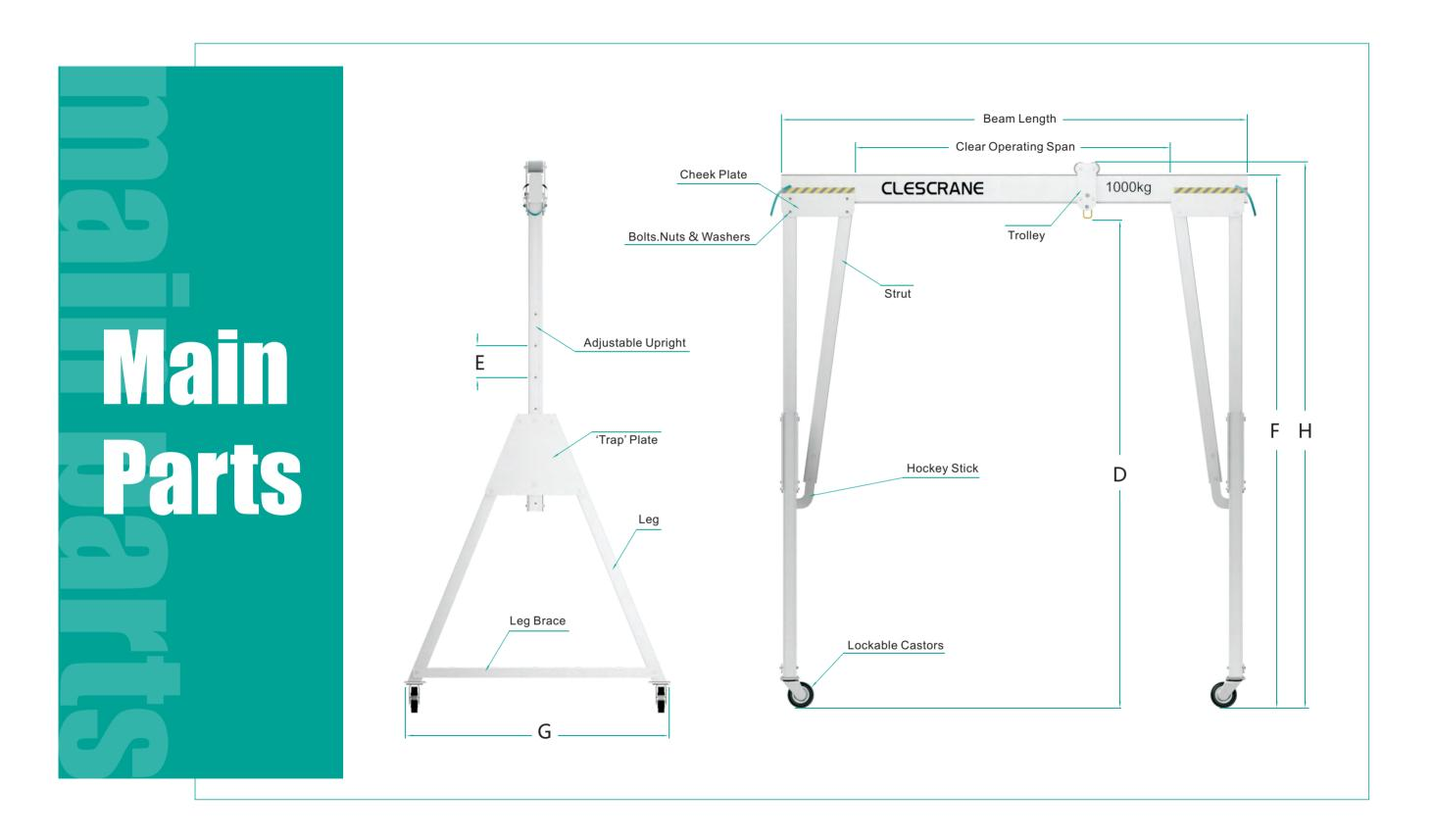
Features And Advantages





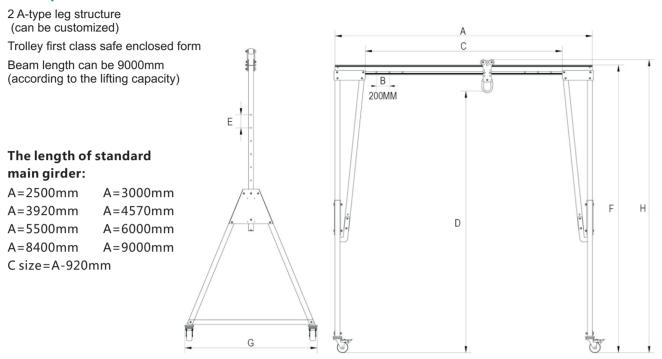
- on site
- The side beams and legs are bolted to ensure stability of the crane • Corrosion-resistant, easy to clean, suitable for electroplating and clean room environment
- It has got CE certificate for overall safety, according to EN795 Class B standard design
- Ergonomic design of the profiles, handles, etc.. And the operation is more secure
- Lifting rated load 2000kg-5000kg. Refer to technical parameters for specific reference
- Various of sizes S / M / I / T standard configuration, can also be customized, components are interchangeable
- If you need non-standard custom, please contact with our technical staff
- Easy to transport and assembly does not affect the strength, safety use (lifting capacity can be 5000kg)
- Can customize the appropriate size and configuration according to the working environment

- Light dead weight, convenient, it can be manually installed
- Only needs 4 bolts to make the 4 small parts together
- Can complete the leg assembly within 2-3 minutes
- 360 ° swivel caster for any position fasten
- Available on all flat and bumpy floors
- Simple structure, height and span can be adjusted
- Very safe, and the trolley will not fall
- Foldable, easy to store and transport





Each portable crane includes:



Note:

Adjust height of the beam:

The height of each portal crane is easy to be adjusted. You can easily and safely raised to the needed height by the vertical position plug of the two bolts.

Adjust space: 200mm or 150mm

Ratchet mechanism can be mounted on the side, which can lift the weight with less force

Carrying Capacity

The length of the girder can reach 9000mm (according to the lifting weight) the lifting weight can reach 5000kg

LPG Series		Stand Beam Length (mm)										
		2500	3000	3920	4570	5500	6000	8400	9000			
(6	1000	\checkmark	\checkmark	\checkmark	\checkmark	\checkmark	\checkmark	\checkmark	\checkmark			
WWL rating (kg)	2000	~	~	\checkmark	\checkmark	\checkmark	\checkmark	\checkmark	х			
	3000	~	~	\checkmark	~	\checkmark	\checkmark	\checkmark	х			
	5000	\checkmark	\checkmark	\checkmark	\checkmark	\checkmark	Х	Х	Х			

Technical data

(S)=small (M)=medium (L)=large (T)= high

Lifting			Dimens	Leg weight	Caster			
capacity (Kg)	Model	Heigh to lifting eye D	lifting eye increment top of beam top of roller		Width G	(Kg)	Specs.	
	LPG20S	1492-2242	5x150	2563	1894-2644	1212	32	82x150
	LPG20M	2114-2864	5x150	3185	2516-3266	1429	37	82x150
	LPG20I	2229-3229	5x200	3550	2631-3631	1726	45	82x200
2000	LPG20T	2744-3944	6x200	4264	3146-4346	1993	50	82x200
2000	LPG20TC4	3290-4490	6x200	4810	3693-4893	2234	77	82x200
	LPG20TC3	3790-4990	6x200	5310	4193-5393	2557	82	82x200
	LPG20TC2	3890-5490	8x200	5811	4293-5893	2733	87	82x200
	LPG20TC1	3992-5792	9x200	6112	4394-6194	2733	90	82x200
	LPG30S	1582-2332	5x150	2701	2032-2782	1212	48	82x200
	LPG30M	2204-2954	5x150	3323	2654-3404	1429	53	82x200
	LPG30I	2319-3319	5x200	3688	2769-3769	1726	66	82x200
3000	LPG30T	2834-4034	6x200	4402	3284-4484	1993	72	82x200
3000	LPG30TC4	3330-4530	6X200	4850	3733-4933	2234	77	82X200
	LPG30TC3	3830-5030	6X200	5350	4233-5433	2557	82	82X200
	LPG30TC2	3930-5530	8X200	5851	4333-5933	2733	87	82X200
	LPG50I	2246-3246	5x200	3657	2782-3782	1736	88*	125x200
5000	LPG50T	2914-4114	6x200	4552	3477-4677	2059	99*	125x200
5000	LPG50TC4	3365-4565	6x200	5003	3927-5127	2234	90	125x200
	LPG50TC3	3865-5065	6x200	5503	4427-5627	2557	95	125x200

Note: A The standard length is 3920mm, A the maximum length is 9000mm

Different lifting capacity has a corresponding series of different sizes Non-standard weight, span, height can be customized All products will be equipped with a standard trolley (other accessories is optional) Standard girder height is 152mm, trolley height is 570mm, distance between top of trolley and beam is 82mm Weight with stable support Please note that the size may be slightly different S-type has no leg brace



Si Ways To Extend The Life Of The Manual Hoist

Whether used indoors or outdoors, for a long time, the manual hoist will have different degrees of wear and rust. In order to make the manual hoist have a longer service life, we need to pay attention to maintenance and repair in daily life.

01. Long-term use or shelving will cause the manual hoist to be contaminated with dust and debris, which is not conducive to the operation of the hoist. At this time, it needs to be wiped clean with a soft rag. If the internal parts are dusty or debris, it can be cleaned with a small brush. After cleaning, it should be coated with anti-rust grease and stored in a dry place to prevent rust.

02. After the cleaning, inspection and overhaul of the hoist, it is necessary to carry out no-load and heavy-load tests to confirm that the operation is normal, automatic and reliable before delivery.

03. The conflicting surface of the brakes should be kept clean to prevent contamination of the sludge.

04. The manual hoist should be maintained at least 4 times every year, such as using a diesel cleaning machine and lubricated with calcium grease.

05. The old lifting chain can not be used with some new chains, otherwise it will be easy to impact in the transmission, and the chain will break.

06. Protection and overhaul work should be carried out by people who know well about the manual hoist.

If you pay attention to the above six points, the service life of the CMH manual hoist can be effectively extended and the work efficiency can be improved.



CLESCRA





188200+ 1200

s nos

SP023

requirements of individual clients. Meeting their standards could remove any of their worries. Including:

- Customized solutions
- Reliable, efficient and safe crane equipment
- High quality packaging
- Installation and Assembly & Test running
- Professional training
- Plenty of spare parts
- Maintenance
- Analysis and Suggestions
- Intelligent crane design software
- The experienced team of engineers Clescrane's service pack is safe and costs less. Clescrane's service pack also applies to cranes and hoists

Our service solutions are specially made based on different

21/22